### **Modular Fuseholders**

# 10 × 38, 14 × 51, 22 × 58

## **CH** Series



#### **Features:**

- 10 × 38 Dovetail design provides maximum flexibility in assembling multiple poles
- Touchsafe design No exposed contacts
- DIN rail mount (35mm)
- Optional open fuse indication lights
- Excellent for switchboard panel, control consoles, small motors, transformers, and similar applications
- · Handle/fusepuller to install and remove fuses easily
- Available in single and multi-pole configurations
- Circuit marking system (P/N CH10CL and CH10CM)
- Wire ready: Saves time as terminals are ready to accept wires.
- CE marking

**Specifications** 

#### Standards:

#### North American 10 × 38 Class CC

Listed U.L. 512, Guide IZLT, File E14853 Certified CSA Std. C22.2 No. 39, Class 6225-01, File LR47235

#### North American 10 × 38 Midget

U.L. Recognized 512, Guide IZLT2, File E14853 CSA Certified, Std. C22.2 No. 39, Class 6225-01, File LR47235

- European 10 × 38 IEC 269-2-1
  - 14 × 51 IEC 269-2\*\*\*
    - U.L. Recognized, CSA Certified
  - 22 × 58 IEC 269-2\*\*\*
    - U.L. Recognized, CSA Certified

#### **Recommended Buss® Fuse Types:**

- 10 × 38 North American Class CC Fuses LP-CC, FNQ-R, KTK-R
- 10 × 38 North American Midget Fuses FNQ, KTK, AGU, KLM, BAF, BAN, FNM, FWA, FWC, & FNQ
- 14 × 51 Fuses FWX, FWH, FWP & NON
- 22 × 58 Fuses FWP

Fuse Size (mm)		10 × 38	14 × 51	22 × 56	
Voltage	U.L./CSA*** IEC	600V 690V	750V*** 660V	750V*** 660V	
Amperage	U.L./CSA*** IEC	30A 32A			
Wire Size		#8 - #18 Cu only	#6 - #14 Cu only	#1 - #14 Cu only	
Wire Type (& Temp.)		Solid/Stranded (75°)	Solid/Stranded (75°)	Solid/Stranded (75°)	
Torque (in-lbs)		12 in-lbs	17.7 in-lbs	22.1 in-lbs	
IP Rating		IP 20	IP 20	IP 20	
Contact Material (fuseclip)		Tin-plated copper	Tin-plated copper	Tin-plated copper	
Connector Material		Steel	Steel	Steel	
Maximum Watts Loss of Fuse		3W‡	5W‡	9.5W‡	
Dual Wire Rating		Please consult factory			

10 × 38	30A, 600V	30A, 600V	32A, 690V
	North American Class CC	North American Midget	European 10 × 38
Description	Fuseholder	Fuseholder	Fuseholder
1 Pole	CHCC1	CHM1	CH101
1 Pole w/Indication	CHCC1I	CHM1I	CH101I
2 Pole	CHCC2	CHM2	CH102
2 Pole w/Indication	CHCC2I	CHM2I	CH102I
3 Pole	CHCC3	CHM3	CH103
3 Pole w/Indication	CHCC3I	CHM3I	CH103I
*Assembly Pins - 2 Poles	CH102AP	CH102AP	CH102AP
*Assembly Pins - 3 Poles	CH103AP	CH103AP	CH103AP
**Circuit markers	CH10CM	CH10CM	CH10CM
**Circuit marker labels	CH10CL	CH10CL	CH10CL
Spare Fuseholder	5TPH	5TPH	5TPH

‡Refer to BIF documents 720003, 720008, 720025 and 720028 for watts loss of

applicable fuses. \*CH102AP and CH103AP are packaged in quantities of ten pins. One pin is required to gang units together, and rating multiple poles.

\*\*CH10CM are packaged in quantities of ten. CH10CL are packaged in quantities of ten sheets of labels

\*\*\*U.L./CSA part numbers include U.L. suffix.

	14 × 51		22 × 58	
Description	Part No.	Ctn. Qty.	Part No.	Ctn. Qty.
1 Pole	CH141G	6	CH221G	6
1 Pole w/U.L. markings	CH141GUL	6	CH221GUL	6
1 Pole w/microswitch	CH141MSG	6	CH221MSG	6
2 Pole	CH142G	3	CH222G	3
3 Pole	CH143G	2	CH223G	2
3 Pole w/U.L. markings	CH143GUL	2	CH223GUL	2
3 Pole w/microswitch	CH143MSG	2	CH223MSG	2
Handle Profile - 2 Poles	CH142HCG	10	CH222HCG	10
Handle Profile - 3 Poles	CH143HCG	10	CH223HCG	10

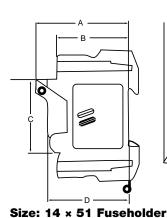
CE logo denotes compliance with European Union Low Voltage Directive (50-1000 Vac, 75-1500 Vdc). Refer to BIF document #8002 or contact Bussmann Application Engineering at 314-527-1270 for more information.

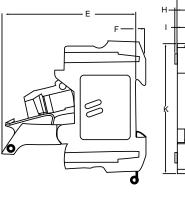
**COOPER** Bussmann

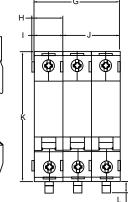
12-17-98 SB98107 Rev. A Form No. CH Series Page 1 of 2 BIF Doc #1151

## 10 × 38, 14 × 51, 22 × 58

Size: 10 × 38 Fuseholder







	in	(mm)	
Α	2.26	(57.5)	G
в	1.73	(44.0)	н
С	1.78	(45.2)	I
D	1.97	(49.9)	J
Е	3.24	(82.2)	κ
F	0.24	(6.0)	L

	in	(mm)
G	2.07	(52.5)
н	0.75	(19.0)
I	0.69	(17.5)
J	1.38	(35.0)
к	3.18	(80.7)
L	0.30	(7.6)

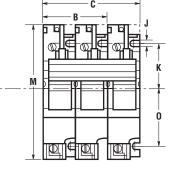
L Ε F 

M

N

n

Ó



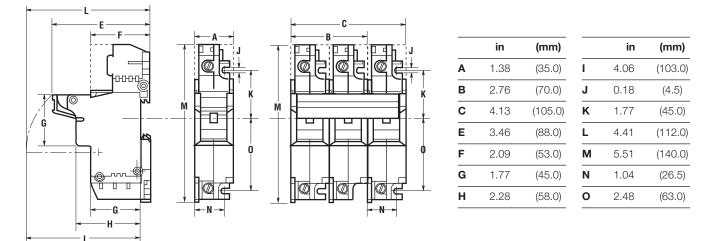
	in	(mm)		in	(mm)
Α	0.98	(26.0)	I	3.50	(89.0)
в	2.05	(52.0)	J	0.20	(5.0)
С	3.07	(78.0)	к	1.28	(32.5)
Е	3.19	(81.0)	L	3.86	(98.0)
F	2.11	(53.5)	м	4.17	(106.0)
G	1.75	(44.5)	N	0.83	(21.0)
н	2.07	(52.6)	0	1.72	(43.8)

#### Size: 22 × 58 Fuseholder

00000

G н

G



The only controlled copy of this BIF document is the electronic read-only version located on the Bussmann Network Drive. All other copies of this document are by definition uncontrolled. This bulletin is intended to clearly present comprehensive product data and provide technical information that will help the end user with design applications. Bussmann reserves the right, without notice, to change design or construction of any products and to discontinue or limit distribution of any products. Bussmann also reserves the right to change or update, without notice, any technical information contained in this bulletin. Once a product has been selected, it should be tested by the user in all possible applications.



Form No. CH Series Page 2 of 2 BIF Doc #1151

### **CH** Series